



CONCRETE PUMPS

with HYDRAULIC BOOM

Series

SCP 25.321 SCP 40.321

SCP 40.321 SCP 50.321

SCP 60.321

SCP 40.324

SCP 50.324

SCP 60.324

SCP 80.324



Unique in the World!

The Scorpion concrete pump with hydraulic placing boom is often preferred for hydroelectric projects, bridges, tunnels, road and art constructions, industrial construction, depot-hangar constructions and dam projects. Generates maximum saving in time and money with the pumping feature that turns the maximum diesel power into hydraulic pressure.

One of the most important advantages of Scorpion is the efficient use of "boom reach". Thanks to its compact structure and 4x4 traction, Scorpion can get closer to the construction site, therefore the entire boom length can be used for access. Easily moved in construction sites by the remote control system and no need for crane to load to a truck for long distance transportation. Also all hydraulic system is controlled from the control panel when the remote control unit is not used.

The 4x4 propulsion system is very useful when the terrain conditions are roughon sites and the unit needs to travel in narrow streets to get to the final concrete placing point.



Model L SCP 324 24 m



Model L SCP 321 21 m

Scorpion Series / General Features

Hydraulic Boom Unit

The boom unit of Scorpion is made of high strength steel material. The boom construction as well as the outriggers and frame are well optimized for "weight-to-reach ratio" and shoe spacing.

User Friendly

Scorpion concrete pump is designed to work smoothly on construction sites, not only in the cities, but also in distant yards.

To support this idea, instead of "cost-saving" butcomplicated components, "simpler parts" are preferred with longer life and easier replacement procedures.

Unique Design

The whole idea of "stationary concrete pump with 4 x 4 traction system" is most affordable and practical solution when the ready mix concrete system is at a distance from the job-site and the available ready-mixed concrete is costly.

The 4 x 4 traction system and relatively lighter operating weight makes it possible to get closer to the "target" concrete placing point. This feature provides more efficient use of the hydraulic placing boom. Another typical advantage of this system appears when the unit is coupled with a "4x4 traction self-loading mixer". The traction system of a conventional truck-mounted concrete pump is not very convenient to rough terrains.

Remote Control

The remote control system of Scorpion concrete pump has more functions than it has during conventional use of truck-mounted concrete pumps:

- The Traction Mode

The system commands driving (forward / reverse) as well as steering functions.

- The Operation Mode

The system commands concrete pump, and controls hydraulic movement as well as the slew motion of the placing boom.







Scorpion Series / General Features

Construction of 2-3 storey buildings, villas, concrete structures needed during road constructions, tunnels, dam constructions and irrigation projects, industrial constructions, depots warehouses are the typical examples where Scorpion pumps are most preferred.

The 4x4 traction system provides several additional advantages in rough terrain applications.

This also assures more efficient use of the hydraulic boom reach.

Scorpion's main hydraulic pump is equipped with torque limiter and variable flow control which uses the maximum engine power without losing necessary pumping pressure.

This, in turn provides most efficient fuel consumption for the pumping operation.









- Easy Maintenance Facility
- Automatic Braking System
- Automatic Central Lubrication System
- High Pressure Cleaning Pumps
- 3-Stage / 21 m Hydraulic Boom
- Integrated Trailer and Boom
- 4X4 Propulsion System
- Wireless Remote Control
- Turbo Diesel
- Kubota, Cummins and Perkins Engine Options
- Kawasaki Hydraulic Pump

Scorpion 3.21 Series / Technical Details

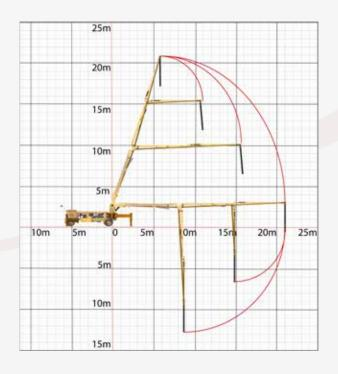
	Models						
	SCP 25.321 K	SCP 40.321 P	SCP 40.321 K	SCP 50.321 P	SCP 60.321 P	SCP 60.321 C	
Concrete Output (m³/h)	26,1	36,1	41,8	48,6	58,4	58,7	
Max.Concrete Pressur (bar)	74,1 bar						
ENGINE Brand	KUBOTA	PERKINS	KUBOTA	PERKINS	PERKINS	CUMMINS	
ENGINE Type	Water Cooled 4 Cylinder Diesel	Water Cooled 4 Cylinder Diesel	Water Cooled 4 Cylinder Diesel	Water Cooled 4 Cylinder Diesel	Water Cooled 4 Cylinder Turbo Intercooler	Water Cooled 4 Cylinder Turbo Intercooler	
ENGINE Power (kw/@rpm)	50 kW@2600 rpm	75 kW@2200 rpm	74 kW@2600 rpm	88 kW@2200 rpm	88 kW@2200 rpm	100 kW@2200 rpm	
ENGINE (hp)	67 hp	100 hp	97 hp	118 hp	118 hp	134 hp	
Boom Height (m)	20,7 m						
Concrete Pipe Diameter (mm)	Ø 125						
1st Boom Length (mm)	7130 mm						
2 nd Boom Length (mm)	5503 mm						
3 rd Boom Length (mm)	5237 mm						
Boom Radius (mm)	17870 mm						
End Hose Length (mm)	3000 mm						
Boom Rotation Angle (°)	360°						
Concrete Piston Diameter (mm)	180 mm						
Stroke Length (mm)	900 mm	1100 mm	1100 mm	1100 mm	1100 mm	1100 mm	
Number of Strokes (ROT/dk)	19,0	21,5	24,9	27,9	34,8	33,2	
Hydraulic Pump (cc)	45 cc	80 cc	80 cc	112 cc	140 cc	140 cc	
Max. Hydraulic Pressure (bar)	320 bar						
Hydraulic Oil Tank Capacity (lt)	280 lt						
Fuel Tank Capacity (It)	110 lt						
Water Tank Capacity (It)	110 lt						
Machine Weight (kg)	10960 kg	11000 kg	10980 kg	11380 kg	11480 kg	11460 kg	





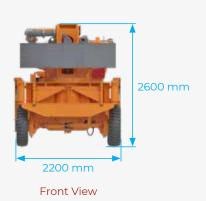
Front View

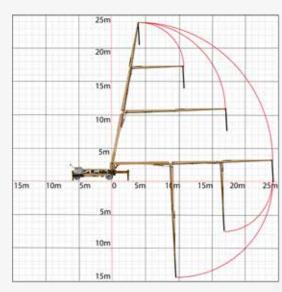




Scorpion 3.24 Series / Technical Details

		Models						
	SCP 40.324	SCP 50.324	SCP 60.324	SCP 80.324				
Concrete Output (m³/h)	38-42	49-52	57-63	77-82				
Max.Concrete Pressur (bar)	72-74 bar							
ENGINE Type	Water Cooled 4 Cylinder Diesel	Water Cooled 4 Cylinder Diesel	Water Cooled 4 Cylinder Diesel	Water Cooled 4 Cylinder Diesel				
ENGINE Power (kw)	50-70 kw	70-92 kw	92-105 kw	110-165 kw				
ENGINE (hp)	67-93 hp	93-120 hp	120-140 hp	150-220 hp				
Boom Height (m)	23,8 m							
Concrete Pipe Diameter (mm)	Ø 125							
1st Boom Length (mm)	7760 mm							
2 nd Boom Length (mm)	6600 mm							
3 rd Boom Length (mm)	6340 mm							
Boom Radius (mm)	21800 mm							
End Hose Length (mm)	3000 mm							
Boom Rotation Angle (°)	360°							
Concrete Piston Diameter (mm)	180 mm							
Hydraulic Pump (cc)	45 cc	80 cc	112 cc	140 cc				
Max. Hydraulic Pressure (bar)	70 - 74 bar							
Hydraulic Oil Tank Capacity (It)		210 lt						
Fuel Tank Capacity (It)		110 lt						
Water Tank Capacity (It)	110 lt							
Operating Weight (kg)	13900 kg	13900 kg	13960 kg	14230 kg				









Trailer Unit For Distant Transports Of Scorpion Concrete Pump

FT 208 Trailer

- Steerable front wheels with tow-bar robust structure with 2-axles with 8 pneumatic tires
- 2 folding ramps
- Mechanical suspensions with ABS brake system
- With traffic lamps (signal and stop lamps) for use in city roads




Specially designed towable trailer unit for Scorpion Concrete Pump

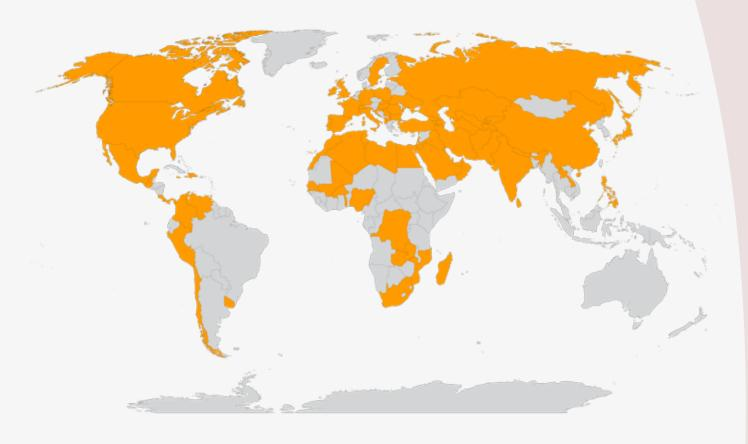
The frame of the FT 208 Trailer can be folded down while being shipped. For overseas shipments, the Scorpion Pump and its carrier trailer can be shipped with the same 40' HC container.



Scorpion Pump and its carrier can be shipped in the same single 40' HC std. overseas container!



Atabey; Common language of concrete placer's in more than 80 countries







/atabeyconstructionequipment



atabey construction equipment



ATABEY CONSTRUCTION EQUIPMENT

Address: Keresteciler San. Sit. 4. Cad. No: 39 Kahramankazan / Ankara - TURKEY Phone: +90 312 441 11 33 Fax: +90 312 441 58 88 www.atabeymakina.com